**Upcoming School District Release** 

#### **Division of Local Government and School Accountability**

Joe Testa, Auditor 1, Data Management Unit Kevin Dufresne, Auditor 2, Research Unit



•

# **Fiscal Stress Monitoring System**

#### Agenda

- Fiscal Stress Monitoring System 101
- · Upcoming Score Release
- 2021/2022 Preliminary Results and 2022/2023 Risks
- Resources How We Can Help
- Q&A



#### **Purpose**

- To identify local governments and school districts in fiscal stress or susceptible to fiscal stress
- To identify for school district officials the need to take action in a timely manner to improve financial trends
- System Basics



3

# **Fiscal Stress Monitoring System 101**

Fiscal Stress Score

**Environmental Stress Score** 



### **Fiscal Stress Score**

Financial Indicators	Fiscal Stress Financial Indicators	Maximum Points
1	Unassigned Fund Balance as a Percentage (%) of Gross Expenditures	25
2	Total Fund Balance as a Percentage (%) of Gross Expenditures	25
3	Operating Deficits	20
4	Cash Ratio - Cash and Investments as a Percentage (%) of Current Liabilities	10
5	Cash as a Percentage (%) of Monthly Gross Expenditures	10
6	% Change in Short-Term Cash-Flow Debt Issuance	10
		100

Classification	Point Range (Out of 100 total pts)		
Significant	65 - 100		
Moderate	45 - 64.9		
Susceptible	25 - 44.9		
No Designation	0 - 24.9		

Financial indicators 1 through 5 only use data from the General (A) Fund, but indicator 6 looks for short term cash-flow debt in all funds.



Ę

## **Environmental Stress Score**

Indicators	Fiscal Stress Environmental Indicators	Maximum Points
1	Percentage of Economically Disadvantaged Students	25
2	Student to Teacher Ratio	15
3	Turnover Rate of All Teachers	15
4	Percent Change in Property Value	15
5	Budget Vote Approval Percent	15
6	Percent of English Language Learners	15
	<u> </u>	100

Environmental Stress Classification	Point Range (Out of 100 total pts)
Significant	60 - 100
Moderate	45 - 59.9
Susceptible	30 - 44.9
No Designation	0 - 29.9



### **Upcoming Release for School Districts**

#### **Communication Emails**

- School Districts in Fiscal Stress already sent
- All School Districts just prior to release



7

# **Key Takeaways**

- Be Prepared
- Environmental Stress Score Reminder
- OSC's Website Resources



R

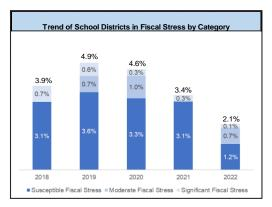
School Districts SY 2021-22

**Preliminary Results** 



Q

#### **Fiscal Stress Trends**

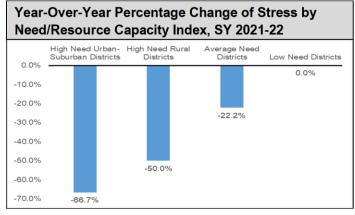


Source: OSC, preliminary data.

- The fewest districts in fiscal stress in the last five years
- Fewer school districts in significant or susceptible fiscal stress
- More school districts in moderate fiscal stress than 2021



### **Fiscal Stress and District Wealth**

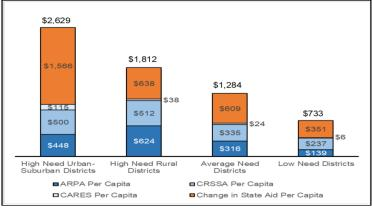


Source: OSC, preliminary data.



11

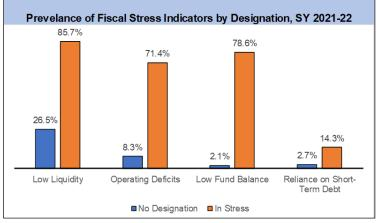
# Federal and State Aid Impacts on SY 2021-22



Source: OSC, preliminary data.





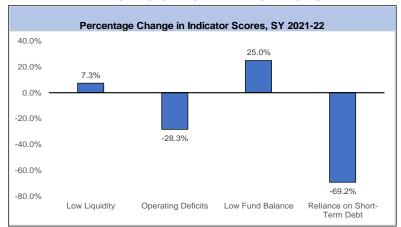


Source: OSC, preliminary data.



13

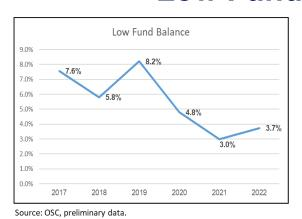
# **Indicator Trends**



Source: OSC, preliminary data.



### **Low Fund Balance**



- Increase from 3.0 percent to 3.7 percent from 2021 to 2022
- Still lower than peak in 2019 of 8.2 percent



15

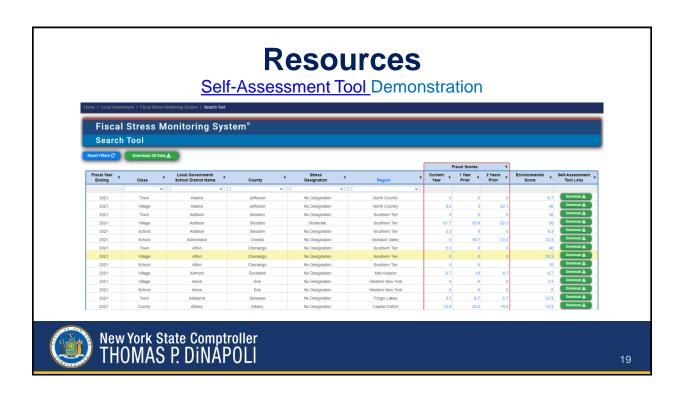
#### Potential SY 2022-23 Risks

- CARES Act, CRRSA and ARPA funding are temporary.
- Commitment from NYS to fully fund foundation aid is non-binding on future legislatures.
- As always, fluctuations in the economy are uncertain.



# Resources Fiscal Stress Monitoring System Webpage About \* Incidence Florid Teach Intervoll Teach Concernment\* Agencial Medical Medic





### **Contact Us**

Email: localgov@osc.ny.gov

Phone Number: (866) 321-8503

Option 4 for Data Management Unit



# **Questions?**

Division of Local Government and School Accountability

